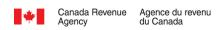





		Number of Applications	Total Gross Amount (\$000)
Eligibility Period	Province/Territory		
	Newfoundland and Labrador	10,850	10,850
	Prince Edward Island	2,760	2,760
	Nova Scotia	20,740	20,740
	New Brunswick	14,560	14,560
	Quebec	169,000	169,000
	Ontario	471,030	471,030
	Manitoba	27,350	27,350
	Saskatchewan	25,890	25,890
1: 2020-09-27 to 2020-10-10	Alberta	128,040	128,040
	British Columbia	134,020	134,020
	Yukon	990	990
	Northwest Territories	1,440	1,440
	Nunavut	750	750
	Outside Canada	360	36
	Missing	-	
	Total	1,007,770	1,007,770
	Newfoundland and Labrador	11,720	11,720
	Prince Edward Island	2,910	2,910
	Nova Scotia	22,210	22,210
	New Brunswick	15,900	15,900
	Quebec	180,480	180,480
	Ontario	489,050	489,050
	Manitoba	30,560	30,560
	Saskatchewan	27,850	27,850
2: 2020-10-11 to 2020-10-24	Alberta	136,380	136,380
	British Columbia	141,440	141,440
	Yukon	1,060	1,060
	Northwest Territories	1,510	1,510
	Nunavut	830	830
	Outside Canada	370	370
	Missing	-	
	Total	1,062,280	1,062,280






		Number of Applications	Total Gross Amount (\$000)
Eligibility Period	Province/Territory		
	Newfoundland and Labrador	12,020	12,020
	Prince Edward Island	2,950	2,950
	Nova Scotia	23,330	23,330
	New Brunswick	16,210	16,210
	Quebec	185,510	185,510
	Ontario	503,210	503,210
	Manitoba	33,200	33,200
2. 2020 40 25 4- 2020 44 07	Saskatchewan	29,190	29,190
3: 2020-10-25 to 2020-11-07	Alberta	142,640	142,640
	British Columbia	146,580	146,580
	Yukon	1,150	1,150
	Northwest Territories	1,590	1,590
	Nunavut	880	880
	Outside Canada	420	420
	Missing	-	
	Total	1,098,890	1,098,890
	Newfoundland and Labrador	12,250	12,250
	Prince Edward Island	3,060	3,060
	Nova Scotia	24,220	24,220
	New Brunswick	16,720	16,720
	Quebec	189,780	189,780
	Ontario	509,220	509,220
	Manitoba	36,070	36,070
	Saskatchewan	30,360	30,360
4: 2020-11-08 to 2020-11-21	Alberta	148,940	148,940
	British Columbia	150,940	150,940
	Yukon	1,180	1,180
	Northwest Territories	1,610	1,610
	Nunavut	940	94(
	Outside Canada	420	420
	Missing	-	
	Total	1,125,700	1,125,700






		Number of Applications	Total Gross Amount (\$000)
Eligibility Period	Province/Territory		
	Newfoundland and Labrador	11,510	11,510
	Prince Edward Island	2,950	2,950
	Nova Scotia	23,730	23,730
	New Brunswick	15,870	15,870
	Quebec	181,360	181,360
	Ontario	491,230	491,230
	Manitoba	34,170	34,170
	Saskatchewan	28,670	28,670
5: 2020-11-22 to 2020-12-05	Alberta	146,300	146,300
	British Columbia	145,420	145,420
	Yukon	1,050	1,050
	Northwest Territories	1,450	1,450
	Nunavut	850	850
	Outside Canada	400	400
	Missing	-	
	Total	1,084,940	1,084,940
	Newfoundland and Labrador	11,240	11,240
	Prince Edward Island	2,970	2,970
	Nova Scotia	23,390	23,390
	New Brunswick	15,620	15,620
	Quebec	185,950	185,950
	Ontario	503,580	503,580
	Manitoba	34,330	34,330
	Saskatchewan	28,620	28,620
6: 2020-12-06 to 2020-12-19	Alberta	155,360	155,360
	British Columbia	144,980	144,980
	Yukon	1,060	1,060
	Northwest Territories	1,480	1,480
	Nunavut	850	850
	Outside Canada	410	410
	Missing	-	
	Total	1,109,840	1,109,840






		Number of Applications	Total Gross Amount (\$000)
Eligibility Period	Province/Territory		
	Newfoundland and Labrador	11,620	11,620
	Prince Edward Island	2,950	2,950
	Nova Scotia	23,720	23,720
	New Brunswick	16,360	16,360
	Quebec	220,200	220,200
	Ontario	545,890	545,890
	Manitoba	35,050	35,050
7. 2020 42 20 4- 2024 04 02	Saskatchewan	29,370	29,370
7: 2020-12-20 to 2021-01-02	Alberta	162,780	162,780
	British Columbia	147,350	147,350
	Yukon	1,090	1,090
	Northwest Territories	1,500	1,500
	Nunavut	910	91
	Outside Canada	440	44
	Missing	-	
	Total	1,199,230	1,199,230
	Newfoundland and Labrador	11,780	11,780
	Prince Edward Island	2,960	2,96
	Nova Scotia	23,210	23,210
	New Brunswick	17,070	17,070
	Quebec	227,450	227,450
	Ontario	561,930	561,930
	Manitoba	34,800	34,800
0. 2024 04 02 4- 2024 04 46	Saskatchewan	29,270	29,270
8: 2021-01-03 to 2021-01-16	Alberta	160,560	160,560
	British Columbia	147,610	147,610
	Yukon	1,090	1,09
	Northwest Territories	1,520	1,52
	Nunavut	920	92
	Outside Canada	390	39
	Missing	-	
	Total	1,220,570	1,220,570






		Number of Applications	Total Gross Amount (\$000)
Eligibility Period	Province/Territory		
	Newfoundland and Labrador	12,320	12,320
	Prince Edward Island	2,980	2,980
	Nova Scotia	23,190	23,190
	New Brunswick	17,980	17,980
	Quebec	225,300	225,300
	Ontario	570,820	570,820
	Manitoba	34,320	34,320
0. 2024 04 47 4- 2024 04 20	Saskatchewan	29,920	29,920
9: 2021-01-17 to 2021-01-30	Alberta	157,700	157,700
	British Columbia	149,550	149,550
	Yukon	1,130	1,130
	Northwest Territories	1,570	1,570
	Nunavut	940	94
	Outside Canada	390	39
	Missing	-	
	Total	1,228,120	1,228,120
	Newfoundland and Labrador	13,270	13,270
	Prince Edward Island	3,040	3,04
	Nova Scotia	23,350	23,350
	New Brunswick	17,490	17,490
	Quebec	210,360	210,360
	Ontario	570,380	570,380
	Manitoba	33,460	33,460
	Saskatchewan	30,060	30,060
10: 2021-01-31 to 2021-02-13	Alberta	156,510	156,510
	British Columbia	150,850	150,850
	Yukon	1,130	1,13
	Northwest Territories	1,560	1,56
	Nunavut	950	95
	Outside Canada	390	39
	Missing	10	1
	Total	1,212,810	1,212,810






		Number of Applications	Total Gross Amount (\$000)
Eligibility Period	Province/Territory		
	Newfoundland and Labrador	14,720	14,720
	Prince Edward Island	3,040	3,040
	Nova Scotia	23,420	23,420
	New Brunswick	17,080	17,080
	Quebec	198,480	198,480
	Ontario	555,680	555,680
	Manitoba	32,680	32,680
11. 2024 02 444- 2024 02 27	Saskatchewan	30,250	30,250
11: 2021-02-14 to 2021-02-27	Alberta	154,720	154,720
	British Columbia	150,740	150,740
	Yukon	1,110	1,110
	Northwest Territories	1,550	1,550
	Nunavut	930	930
	Outside Canada	370	370
	Missing	20	20
	Total	1,184,810	1,184,810
	Newfoundland and Labrador	13,850	13,850
	Prince Edward Island	2,980	2,980
	Nova Scotia	22,990	22,990
	New Brunswick	16,370	16,370
	Quebec	191,550	191,550
	Ontario	545,260	545,260
	Manitoba	31,540	31,540
	Saskatchewan	29,600	29,600
12: 2021-02-28 to 2021-03-13	Alberta	151,470	151,470
	British Columbia	148,970	148,970
	Yukon	1,100	1,100
	Northwest Territories	1,490	1,490
	Nunavut	910	910
	Outside Canada	320	320
	Missing	70	70
	Total	1,158,480	1,158,480






		Number of Applications	Total Gross Amount (\$000)
Eligibility Period	Province/Territory		
	Newfoundland and Labrador	12,410	12,410
	Prince Edward Island	2,850	2,850
	Nova Scotia	22,370	22,370
	New Brunswick	15,510	15,510
	Quebec	184,180	184,180
	Ontario	545,560	545,560
	Manitoba	30,970	30,970
12. 2021 02 144- 2021 02 27	Saskatchewan	29,280	29,280
13: 2021-03-14 to 2021-03-27	Alberta	149,760	149,760
	British Columbia	148,440	148,440
	Yukon	1,050	1,050
	Northwest Territories	1,460	1,460
	Nunavut	880	880
	Outside Canada	320	320
	Missing	70	70
	Total	1,145,110	1,145,110
	Newfoundland and Labrador	11,990	11,990
	Prince Edward Island	2,800	2,800
	Nova Scotia	22,980	22,980
	New Brunswick	15,600	15,600
	Quebec	186,490	186,490
	Ontario	566,320	566,320
	Manitoba	31,090	31,090
	Saskatchewan	29,610	29,610
14: 2021-03-28 to 2021-04-10	Alberta	150,960	150,960
	British Columbia	151,370	151,370
	Yukon	1,060	1,060
	Northwest Territories	1,480	1,480
	Nunavut	960	960
	Outside Canada	300	300
	Missing	70	70
	Total	1,173,070	1,173,070



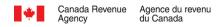


		Number of Applications	Total Gross Amount (\$000)
Eligibility Period	Province/Territory		
	Newfoundland and Labrador	11,810	11,810
	Prince Edward Island	2,780	2,780
	Nova Scotia	24,810	24,810
	New Brunswick	15,400	15,400
	Quebec	185,360	185,360
	Ontario	575,840	575,840
	Manitoba	31,340	31,340
	Saskatchewan	29,400	29,400
15: 2021-04-11 to 2021-04-24	Alberta	152,720	152,720
	British Columbia	151,090	151,090
	Yukon	1,050	1,050
	Northwest Territories	1,500	1,500
	Nunavut	980	980
	Outside Canada	270	270
	Missing	70	70
	Total	1,184,410	1,184,410
	Newfoundland and Labrador	11,390	11,390
	Prince Edward Island	2,700	2,700
	Nova Scotia	28,490	28,490
	New Brunswick	15,070	15,070
	Quebec	180,670	180,670
	Ontario	570,130	570,130
	Manitoba	31,400	31,400
	Saskatchewan	28,630	28,630
16: 2021-04-25 to 2021-05-08	Alberta	151,960	151,960
	British Columbia	148,920	148,920
	Yukon	1,030	1,030
	Northwest Territories	1,490	1,490
	Nunavut	970	970
	Outside Canada	240	240
	Missing	70	70
	Total	1,173,170	1,173,170






		Number of Applications	Total Gross Amount (\$000)
Eligibility Period	Province/Territory		
	Newfoundland and Labrador	10,750	10,750
	Prince Edward Island	2,590	2,590
	Nova Scotia	27,170	27,170
	New Brunswick	14,240	14,240
	Quebec	166,830	166,830
	Ontario	555,140	555,140
	Manitoba	31,550	31,550
	Saskatchewan	26,910	26,910
17: 2021-05-09 to 2021-05-22	Alberta	149,790	149,790
	British Columbia	144,330	144,330
	Yukon	980	98
	Northwest Territories	1,390	1,390
	Nunavut	930	93
	Outside Canada	240	24
	Missing	80	8
	Total	1,132,910	1,132,910
	Newfoundland and Labrador	10,550	10,550
	Prince Edward Island	2,540	2,54
	Nova Scotia	25,650	25,65
	New Brunswick	14,020	14,020
	Quebec	160,320	160,320
	Ontario	543,540	543,540
	Manitoba	31,420	31,420
	Saskatchewan	26,320	26,320
18: 2021-05-23 to 2021-06-05	Alberta	145,200	145,200
	British Columbia	139,980	139,980
	Yukon	960	96
	Northwest Territories	1,380	1,38
	Nunavut	970	97
	Outside Canada	250	25
	Missing	70	7
	Total	1,103,160	1,103,160






		Number of Applications	Total Gross Amount (\$000)
Eligibility Period	Province/Territory		
	Newfoundland and Labrador	10,080	10,080
	Prince Edward Island	2,460	2,460
	Nova Scotia	22,750	22,750
	New Brunswick	13,560	13,560
	Quebec	154,430	154,430
	Ontario	524,460	524,460
	Manitoba	30,530	30,530
	Saskatchewan	25,690	25,690
19: 2021-06-06 to 2021-06-19	Alberta	137,430	137,430
	British Columbia	136,280	136,280
	Yukon	950	950
	Northwest Territories	1,300	1,300
	Nunavut	960	960
	Outside Canada	240	240
	Missing	70	70
	Total	1,061,170	1,061,170
	Newfoundland and Labrador	9,610	9,610
	Prince Edward Island	2,350	2,350
	Nova Scotia	21,190	21,190
	New Brunswick	13,120	13,120
	Quebec	148,640	148,640
	Ontario	500,240	500,240
	Manitoba	28,980	28,980
	Saskatchewan	25,000	25,000
20: 2021-06-20 to 2021-07-03	Alberta	131,520	131,520
	British Columbia	131,420	131,420
	Yukon	920	920
	Northwest Territories	1,250	1,250
	Nunavut	950	950
	Outside Canada	240	240
	Missing	70	70
	Total	1,015,480	1,015,480






		Number of Applications	Total Gross Amount (\$000)
Eligibility Period	Province/Territory		
	Newfoundland and Labrador	9,320	9,320
	Prince Edward Island	2,280	2,280
	Nova Scotia	20,490	20,490
	New Brunswick	12,830	12,830
	Quebec	145,380	145,380
	Ontario	475,160	475,160
	Manitoba	27,510	27,510
24. 2024 07 04 4- 2024 07 47	Saskatchewan	24,420	24,420
21: 2021-07-04 to 2021-07-17	Alberta	127,380	127,380
	British Columbia	128,120	128,120
	Yukon	890	890
	Northwest Territories	1,220	1,220
	Nunavut	960	960
	Outside Canada	220	220
	Missing	60	60
	Total	976,220	976,220
	Newfoundland and Labrador	8,800	7,280
	Prince Edward Island	2,140	1,770
	Nova Scotia	19,460	16,410
	New Brunswick	12,300	10,240
	Quebec	140,640	118,080
	Ontario	454,490	381,660
	Manitoba	26,560	23,020
	Saskatchewan	23,590	20,420
22: 2021-07-18 to 2021-07-31	Alberta	121,560	103,620
	British Columbia	123,260	103,890
	Yukon	840	750
	Northwest Territories	1,220	1,080
	Nunavut	960	880
	Outside Canada	200	180
	Missing	60	60
	Total	936,080	789,330






		Number of Applications	Total Gross Amount (\$000)
Eligibility Period	Province/Territory		
	Newfoundland and Labrador	8,440	6,660
	Prince Edward Island	2,090	1,650
	Nova Scotia	18,890	15,300
	New Brunswick	12,040	9,560
	Quebec	137,170	109,900
	Ontario	442,210	355,330
	Manitoba	25,780	21,30
	Saskatchewan	23,050	19,010
23: 2021-08-01 to 2021-08-14	Alberta	118,260	96,290
	British Columbia	120,390	96,990
	Yukon	810	69
	Northwest Territories	1,220	1,030
	Nunavut	930	82
	Outside Canada	210	18
	Missing	60	5
	Total	911,550	734,78
	Newfoundland and Labrador	8,260	6,30
	Prince Edward Island	2,030	1,56
	Nova Scotia	18,590	14,55
	New Brunswick	11,870	9,07
	Quebec	135,140	104,900
	Ontario	433,690	338,050
	Manitoba	26,650	20,96
	Saskatchewan	23,430	18,550
24: 2021-08-15 to 2021-08-28	Alberta	116,510	91,720
	British Columbia	117,920	91,96
	Yukon	810	66
	Northwest Territories	1,280	1,03
	Nunavut	1,020	86
	Outside Canada	230	19
	Missing	60	5
	Total	897,480	700,430



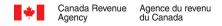


		Number of Applications	Total Gross Amount (\$000)
Eligibility Period	Province/Territory		
	Newfoundland and Labrador	7,990	5,960
	Prince Edward Island	1,990	1,500
	Nova Scotia	17,920	13,640
	New Brunswick	11,610	8,690
	Quebec	131,350	99,400
	Ontario	419,720	318,960
	Manitoba	25,790	19,700
	Saskatchewan	22,820	17,590
25: 2021-08-29 to 2021-09-11	Alberta	113,340	86,930
	British Columbia	114,100	86,610
	Yukon	790	630
	Northwest Territories	1,270	990
	Nunavut	1,050	86
	Outside Canada	210	17
	Missing	60	5
	Total	869,990	661,690
	Newfoundland and Labrador	9,600	6,310
	Prince Edward Island	2,250	1,54
	Nova Scotia	20,440	14,110
	New Brunswick	13,930	9,34
	Quebec	146,800	102,620
	Ontario	460,620	325,110
	Manitoba	29,850	20,83
	Saskatchewan	25,830	18,220
26: 2021-09-12 to 2021-09-25	Alberta	128,430	90,180
	British Columbia	124,680	88,030
	Yukon	860	64
	Northwest Territories	1,440	1,04
	Nunavut	1,220	94
	Outside Canada	210	17
	Missing	70	5
	Total	966,220	679,140





		Number of Applications	Total Gross Amount (\$000)
Eligibility Period	Province/Territory		
27: 2021-09-26 to 2021-10-09	Newfoundland and Labrador	10,180	6,860
	Prince Edward Island	2,370	1,640
	Nova Scotia	21,100	14,790
	New Brunswick	14,690	10,060
	Quebec	148,230	104,020
	Ontario	465,820	329,650
	Manitoba	30,740	21,76
	Saskatchewan	26,640	19,060
	Alberta	131,880	93,460
	British Columbia	126,270	89,36
	Yukon	870	64
	Northwest Territories	1,550	1,12
	Nunavut	1,250	96
	Outside Canada	200	15
	Missing	70	5
	Total	981,840	693,57
	Newfoundland and Labrador	6,690	4,75
	Prince Edward Island	1,540	1,13
	Nova Scotia	14,050	10,36
	New Brunswick	9,870	7,03
	Quebec	94,330	69,30
	Ontario	293,460	218,100
	Manitoba	22,370	16,35
	Saskatchewan	18,980	14,070
28: 2021-10-10 to 2021-10-23	Alberta	89,730	66,16
	British Columbia	79,870	59,41
	Yukon	650	49
	Northwest Territories	1,180	88
	Nunavut	1,080	85
	Outside Canada	130	10
	Missing	50	4
	Total	633,980	469,010





		Number of Applications	Total Gross Amount (\$000)
Eligibility Period	Province/Territory		
Total Applications for All Periods	Newfoundland and Labrador	305,010	289,180
	Prince Edward Island	73,270	69,650
	Nova Scotia	623,840	592,560
	New Brunswick	412,900	390,590
	Quebec	4,811,380	4,585,930
	Ontario	14,143,680	13,440,530
	Manitoba	860,060	816,230
	Saskatchewan	758,650	721,240
	Alberta	3,917,830	3,726,490
	British Columbia	3,844,860	3,654,630
	Yukon	27,640	26,510
	Northwest Territories	39,890	37,890
	Nunavut	26,700	25,370
	Outside Canada	8,380	8,140
	Missing	1,190	1,120
	Total	29,855,270	28,386,060

Notes:

1. Data are as of January 2, 2022 and are subject to change as more applications are received.

2. Number of applications and applicant province of residence are obtained from the Canada Recovery Benefit (CRB) file.

3. Figures are stated for applicants who applied for the CRB through Canada Revenue Agency's (CRA's) My Account portal and the Interactive Voice Response system. These figures also include manual applications.

4. Applicants whose residence is outside of Canada are grouped in the category 'Outside Canada.' Applicants must reside and be present in Canada during the period(s) for which they are applying.

5. Applicants who do not have a valid province of residence registered within CRA systems are grouped in the category 'Missing.'

6. The gross amount is the total before taxes are withheld. The CRA withholds a 10% tax at source for each CRB payment issued.

7. The gross amount has been reduced from \$1,000 to \$600 for applicants who exceed 21 payments, or whose first time applying for CRB is for period 22 or later.

8. All counts are rounded to the nearest ten and all amounts are rounded and in thousands of dollars. The sum of the data may not add to the total, due to rounding and/or suppression.

9. A hyphen [-] indicates that the information has been suppressed for confidentiality purposes. Suppressed information also includes valid zeros.